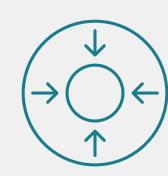


Proximal gold marker for superior visibility to support accurate stent deployment



Cobalt chromium alloy combining a lower profile with high radial force



Double helix stent design for high flexibility

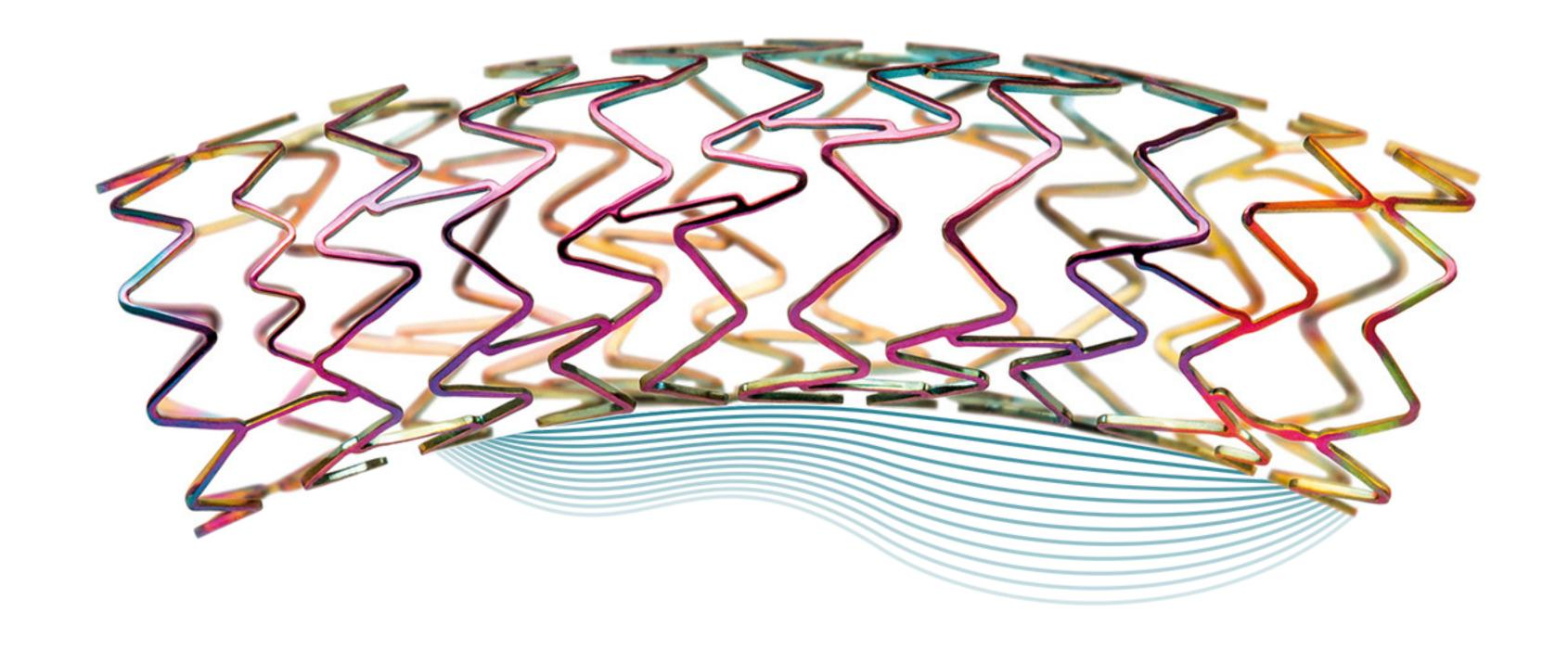


Technical data/ ordering info

Vascular Intervention // Peripheral Balloon-Expandable Cobalt Chromium Stent System/0.014"/Rx



## Dynamic Renal





# Proximal gold marker for superior visibility to support accurate stent deployment

The gold plated proximal stent ring element facilitates superior visibility allowing accurate ostial stent placement.

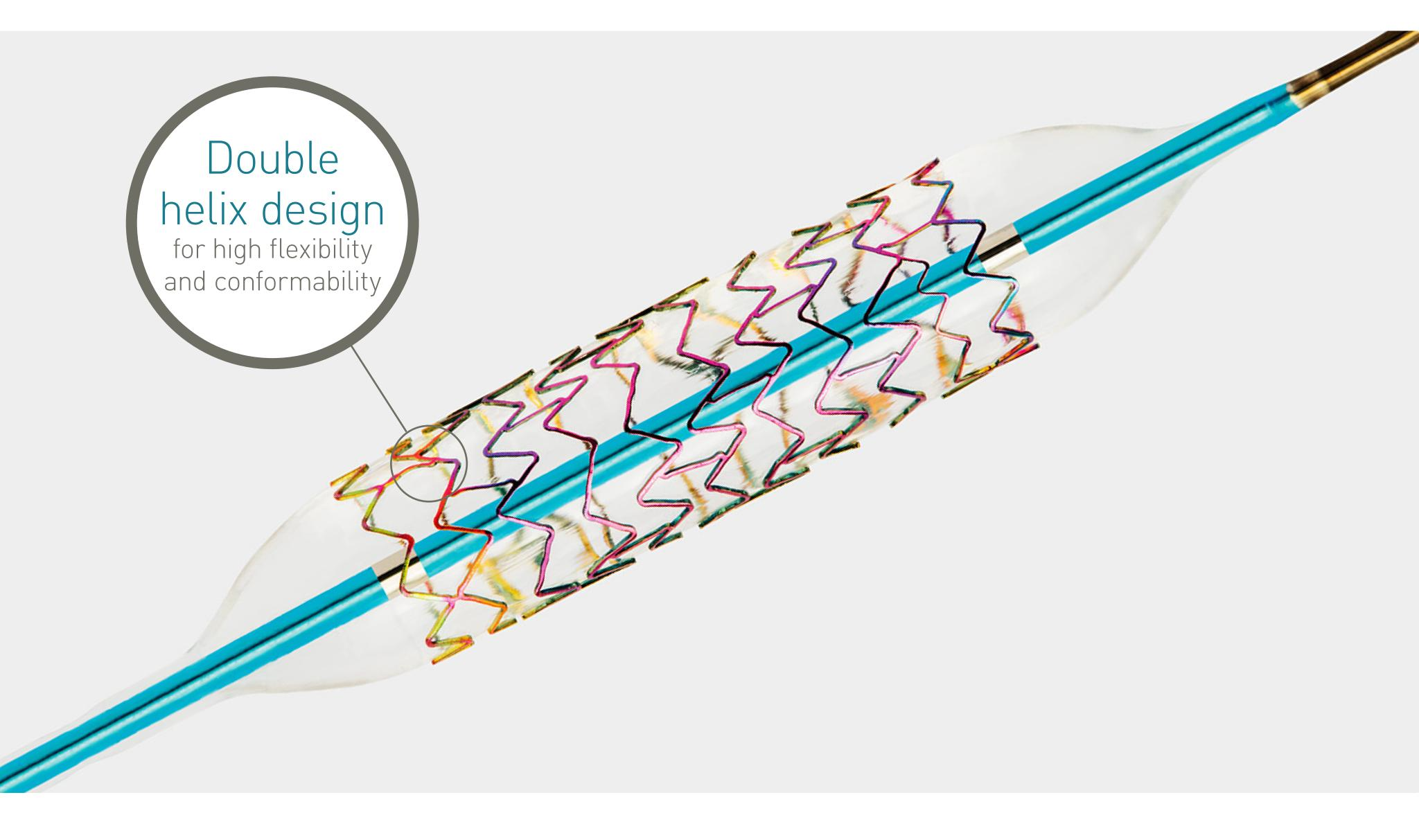


# Cobalt chromium alloy combining a lower profile with improved radial force

The cobalt chromium alloy thin strut stent design permits a low crossing profile, while maintaining radial force for vessel scaffolding.

## Double helix stent design for high flexibility

The double helix stent design ensures high flexibility, homogeneous wall coverage and superb conformability.






### proBIO coating for improved stent surface biocompatibility<sup>1</sup>

The **proBIO** silicon carbide coating acts as a barrier between the metal stent and the surrounding tissue and blood, protecting the surface of the stent.

By providing a barrier against ion release, the coating creates a surface that reduces platelet aggregation while facilitating endothelialization.<sup>1</sup>

### Deliverability



Thermal crimping techniques ensure secure stent retention forces and a smooth, low crossing profile.



The short balloon overhang may prevent barotrauma on healthy vessel tissue.



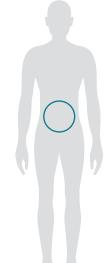
The short balloon tip promotes excellent crossability and trackability.





### Dynamic Renal

Vascular Intervention Peripheral



Indicated for improving arterial luminal diameter in patients with clinical symptoms attributable to atherosclerotic stenosis of the renal arteries.

|                               |        | Stent  |                                  |                               |   |  |  |
|-------------------------------|--------|--|----------------------------------|-------------------------------|---|--|--|
|                               |        | Stent  |                                  | В                             | Balloon-expandable  |  |  |
|                               |        | Stent material   |                                  | С                             | Cobalt Chromium (L605)  |  |  |
|                               |        | Strut thickness  Stent coating                                 |                                  |                               | 120 μm (ø 4.5 - 5.0 mm)<br>140 μm (ø 6.0 - 7.0 mm)<br><b>proBIO</b> (Amorphous Silicon Carbide) |  |  |
|                               |        |  |                                  |                               |   |  |  |
|                               |        | Stent mark   | ker                              | Р                             | Proximal gold marker  |  |  |
|                               | Sizes  |  | Ø                                | ø 4.5 - 7.0 mm; L: 12 - 19 mm |   |  |  |
|                               |        | Delivery system  |                                  |                               |   |  |  |
|                               |        | Catheter type  |                                  |                               | Rapid exchange (Rx)   |  |  |
|                               |        | Recommended guide wire  Tip  Balloon markers  Shaft (proximal) |                                  | 0.                            | 0.014" Soft, short and tapered 2 swaged markers Hydrophobic coating                             |  |  |
|                               |        |  |                                  | S                             |   |  |  |
|                               |        |  |                                  | 2                             |   |  |  |
|                               |        |  |                                  | Н                             |   |  |  |
|                               |        | Usable length Nominal Pressure (NP) Rated Burst Pressure (RBP) |                                  | 14                            | 140cm<br>10 atm   |  |  |
|                               |        |  |                                  | 10                            |   |  |  |
|                               |        |  |                                  | •                             | 15 atm (ø 4.5 - 6.0 mm)<br>13 atm (ø 7.0 mm)  |  |  |
| Compliance Chart              |        | Balloon diameter x length (mn                                  |                                  |                               |   |  |  |
|                               |        | ø 4.5  | ø 5.0                            | ø 6.0                         | ø 7.0   |  |  |
| Nominal Pressure<br>(NP)      | atm*   | 10   | 10                               | 10                            | 10  |  |  |
|                               | ø (mm) | 4.5  | 5.0                              | 6.0                           | 7.0   |  |  |
| Rated Burst<br>Pressure (RBP) | atm*   | 15   | 15                               | 15                            | 13  |  |  |
|                               | ø (mm) | 4.7  | 5.3                              | 6.2                           | 7.2   |  |  |
| Ordering<br>Information       |        | Stent<br>ø (mm)  | <b>Catheter len</b> Stent length |                               | *1 atm = 1.013 ba   |  |  |
|                               |        |  | 12                               | 15                            | 19  |  |  |
|                               | 4E     | 4.5  | 358582                           | 36871                         | 11 358586   |  |  |

368712

368713

368714

358587

358588

358589

BIOTRONIK AG
Ackerstrasse 6
8180 Bülach, Switzerland
Tel +41 (0) 44 8645111
Fax +41 (0) 44 8645005
info.vi@biotronik.com
www.biotronik.com



358583

358584

358585

5.0

6.0

7.0





<sup>1.</sup> Rzany A, Schaldach M. Smart Material Silicon Carbide: Reduced Activation of Cells and Proteins on a-SiC:H-coated Stainless Steel. Progress in Biomedical Research 2001; May: 182-194.